

The SCOTTISH LONGITUDINAL STUDY (SLS)



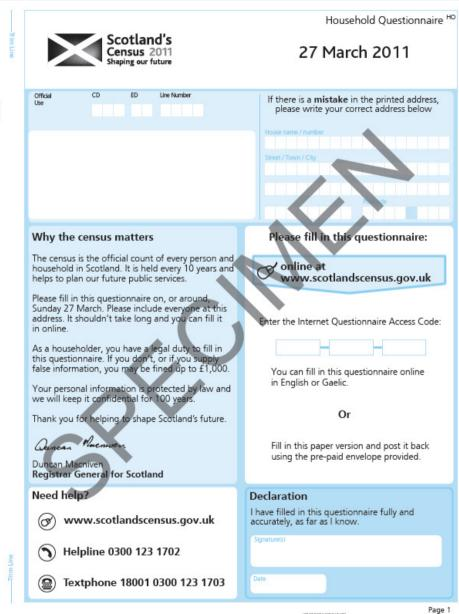
What is the SLS?

- The SLS is a large-scale, anonymised linkage study designed to capture 5.5% of the Scottish population
- Sample based on 20 semi-random birthdates
- It actually contains information on a 5.3% sample
- It is built using data available from...
 - Census data (initial sample from 1991, then 2001)
 - Vital Events data (births, deaths, marriages etc...)
 - National Health Service Central Register (NHSCR) data (migration into or out of Scotland)
 - NHS data (cancer registrations, hospital episodes and maternity data)
 - Education data



:	
CEI	tland's NSUS PRIL 2001 count me in
This section to be completed by the Census	Enumerator Household Form H4
Name Address	СО
	ED
	Form Number
	* Form 1 of
	*Multi-form households only
To the Householder or Joint Household	ders
Dear Householder	What you have to do
The Census is a count every ten years of all people and households in the country. This is the first to be carried out for the Scottish Parliament, and will be used to improve the economic and social condition of Scotland Central and Local government, health authorities and many other organisations See Census information to attocate resources and plan services for everyone. Your legal obligation Completion of the Census form is compulsory, and the Scottish Parliament has approved the questions to be asked. If you refuse to complete the form, or give false information, Jyou may be liable to a fine. Questions 13 and 14 about religion servicultarity. Confidentiality The information you provide is protected by law and treated in strict confidence. The information is only used for statistical purposes. Anyone using or disclosing Census information improperly will be liable	 Your household should complete this form in black or blue ink. A household is: one person living alone or reading of people (not necessarily related) living at the same address with common housekeeping - sharing either allying room of sitting from one address should complete its own form. In Table 1 on page 1 list the household members living at the abovy address on the night of 29/30 April 2001. It may help if you use Table 2 to list visitors. Answer the questions about your accommodation on page 3. Complete the Relationship Section on pages 4 and 5. Ensure that a Person Section (three pages) is completed for each household member listed in Table 1. When you have finished, please sign the Declaration at the foot of this page. Post the form back (with any other forms for the household) in the reply-paid envelope as soon as possible after 29 April 2001. Census Helpline For extra forms or help in answering questions:
to prosecution. The information on your Census form will be treated as confidential for a period of 100 years.	Phone 0845 602 2001 (local rate number) Text phone for the Deaf 0845 303 2001 (local rate number) Website www.qro-scotland.gov.uk
Thank you for your co-operation.	71: 7
J.N. Randoll	Declaration This form is completed to the best of my (our) knowledge and belief.
	Signature(s) Date
J N Randall REGISTRAR GENERAL FOR SCOTLAND Edinburgh	

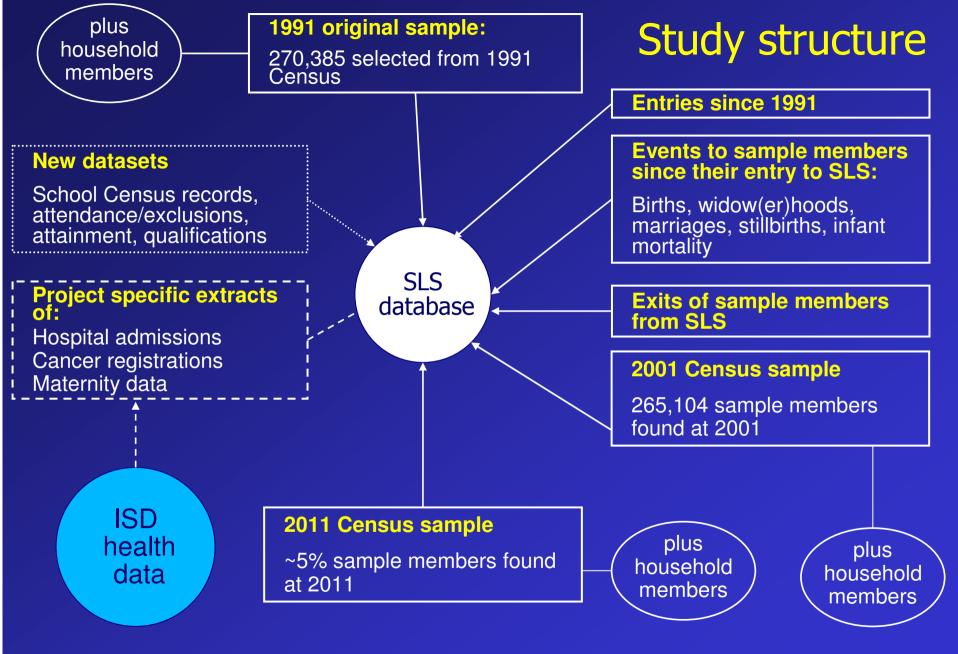
Page 1





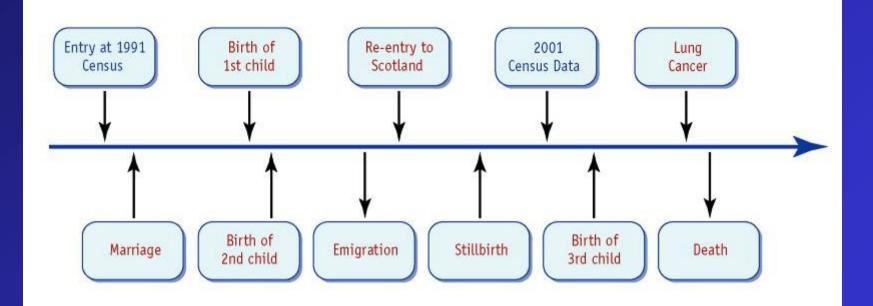








Example Event History of a Female SLS Member aged 21 at 1991 Census

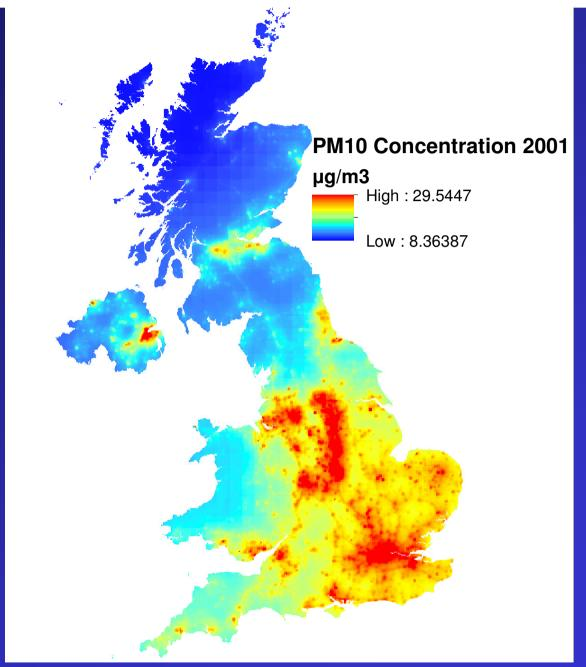




Uses of the SLS

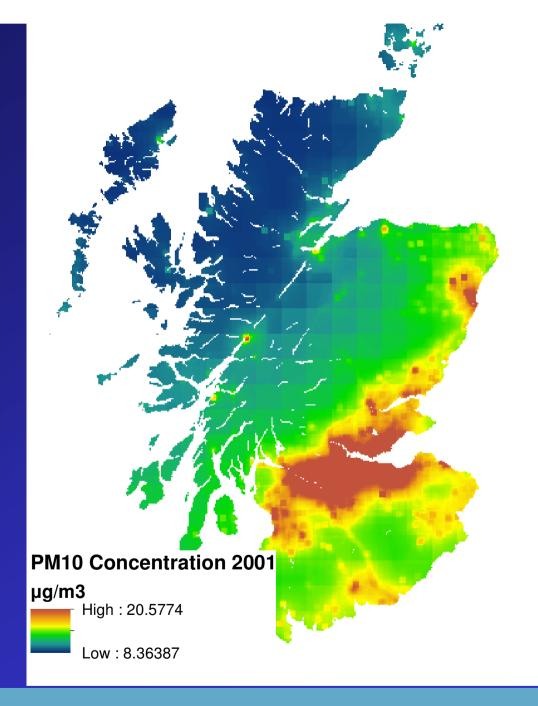


Distribution of PM10 in UK





Distribution of PM10 in Scotland





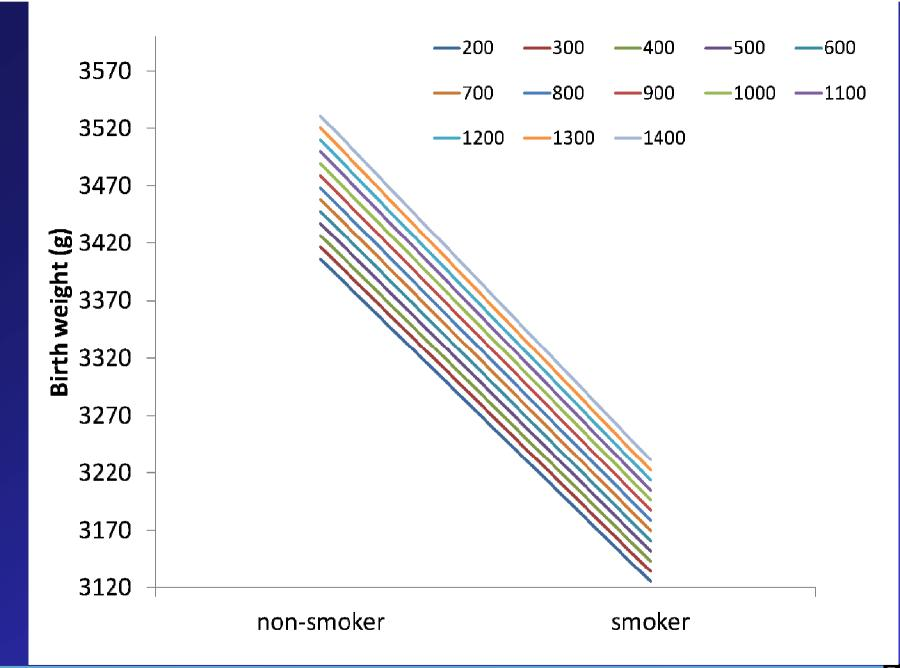
Effect of PM10 for birth-weight with adjustment for smoking, mothers age, ethnicity, parity and income

Variable (referent category)	Coefficient (Sig) Increase in Birth weight (grams) per unit increase in
	variable
PM10 exposure only	-6.52(**)
Smoking (no)	
Yes	-284.3642(***)
Mothers age (17-18)	
(19-24)	59.21902(ns)
(25-29)	30.35456(ns)
(30-34)	2.005686(ns)
(35-39)	-36.86792(ns)
(39+)	-101.8226*
Ethnicity (non South Asian)	
South Asian	-359.8231(***)
Parity	90.5013(***)
Income (estimated)	.1031521(***)

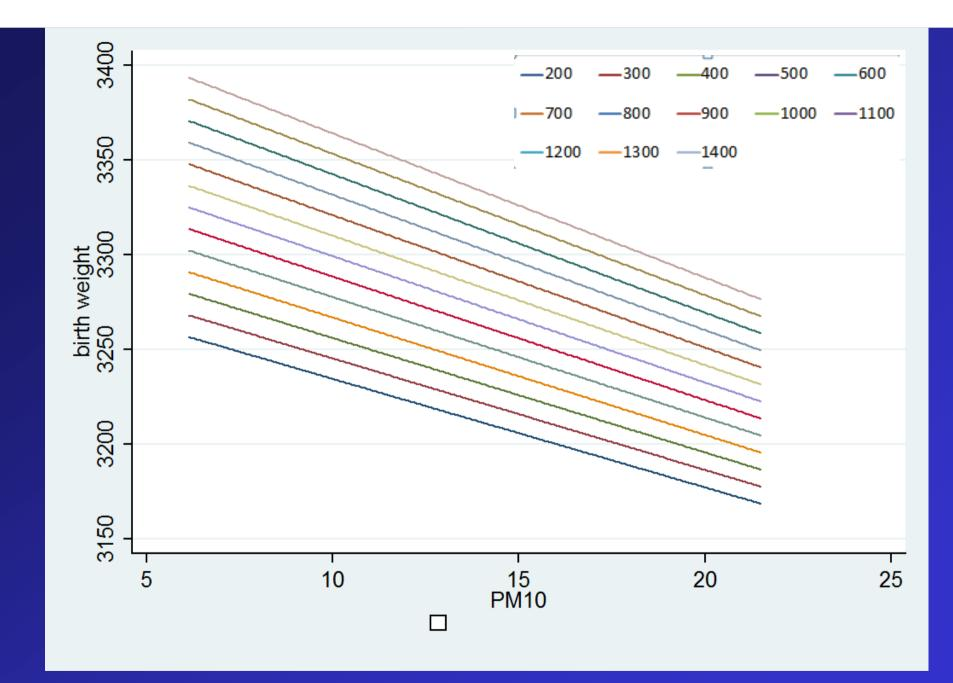
n = 7558

*** p > 0.01, ** p > 0.05, * p > 0.1, ns not significant
Coefficients for social class not reported



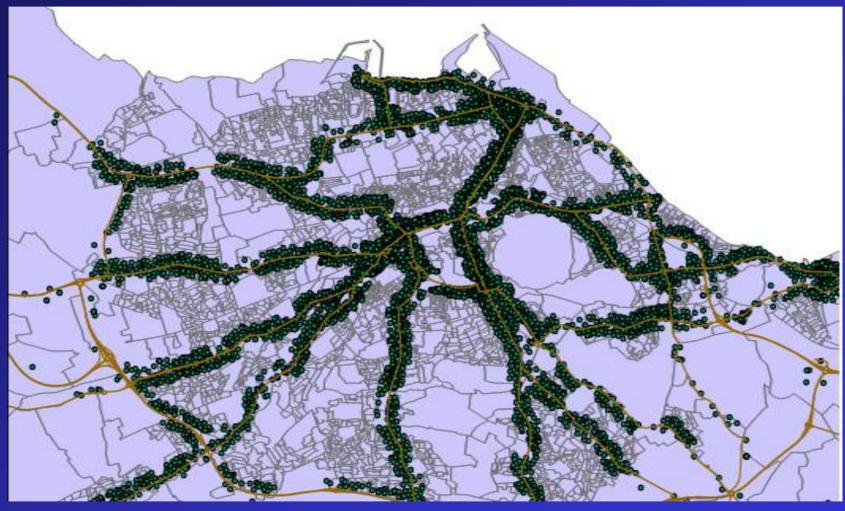








Postcodes in Edinburgh within 228.6m of a major road



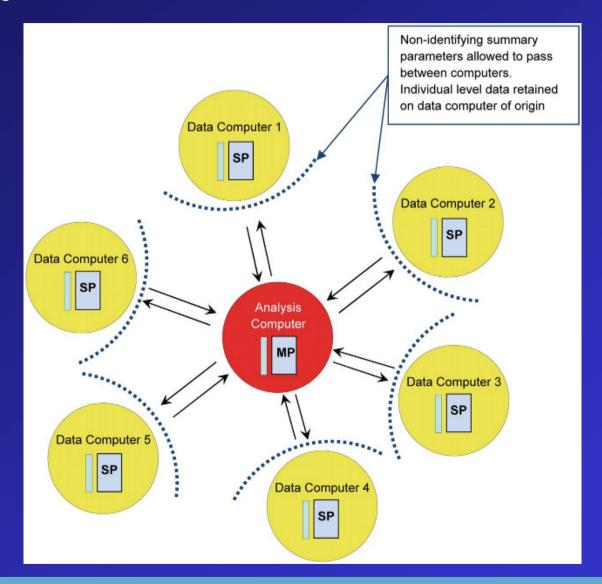


Structural and data developments



DataSHIELD

Data Aggregation Through Anonymous Summary-statistics from Harmonized Individual-levEL Databases



Source: P3G



What do you feel is your national identity?

- To be used in combination with ethnic group, and will allow people to more fully express different aspects of their identity.
- Information will inform better understanding of community cohesion

14	hat do you feel is your national identity? Tick ALL that apply.
	Scottish
	English
	Welsh
	Northern Irish
	British
	Other, please write in



2011 Census – Other key changes

 Marital status question expanded to allow people to indicate their civil partnership status following the Civil Partnership Act 2004

4	On the 29 March 2009, what is your legal marital or same-sex civil partnership status?					
	Never married and never registered a same-sex civil partnership					
	Married In a registered same-sex civil partnership					
	Separated, but still legally married		Separated, but still legally in a same-sex civil partnership			
	Divorced		Formerly in a same-sex civil partnership which is now legally dissolved			
	Widowed		Surviving partner from a same-sex civil partnership			



2011 Census – Other key changes

- General Health Expanded from a 3 point scale in 2001 to a 5 point scale in 2011
- Limiting long term illness expanded

19	How is you	health in	general [*]	?				
	Very Good	Good	Fair	Bad	Very Bad			
21	Are your day-to-day activities limited because of a health problem or disability which has lasted, or is expected to last, at least 12 months? Include problems related to old age.							
	Yes, limited a lot							
	Yes, limit	ed a little						
	No							



Long-term health conditions

- Do you have any of the following conditions which have lasted, or are expected to last, at least 12 months?

 ◆ Tick all that apply.

 Deafness or partial hearing loss
 - Blindness or partial sight loss
 - Learning disability (for example, Down's Syndrome)
 - Learning difficulty (for example, dyslexia)
 - Developmental disorder (for example, Autistic Spectrum Disorder or Asperger's Syndrome)
 - Physical disability
 - Mental health condition
 - Long-term illness, disease or condition
 - Other condition, please write in

or No condition

- Long-term health conditions – new question
- Avoids the word 'disability'
- Great analytical potential



School Education data – 3 datasets:

- School Census data
- SQA attainment data
- Attendance/ absence & exclusions data available





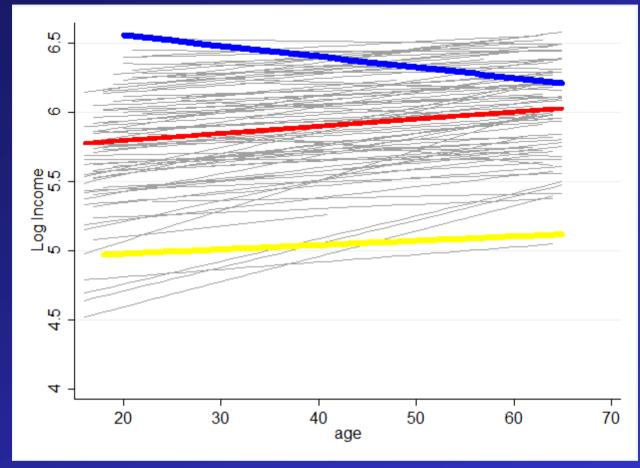
Estimating income

SOC 2000 Major groups

- Managers and senior officials
- Professional occupations
- Associate professional and technical occupations
- Administrative and secretarial occupations
- Skilled trades occupations
- Personal service occupations
- Sales and customer service occupations
- Process, plant and machine operatives
- Elementary occupation



Variation in log salary by SOC minor occupation categories



Fixed effects lines in red and SOC minor random effects in grey. For comparison, blue and yellow lines represent SOC minor groups 111 (Corporate managers and senior officials) and 924 (Elementary security occupations) respectively. This illustrates the varying coefficients in models used to predict income.



Analysis of synthetic income with self-rated general health

Testing the independence of the synthetic income estimates against other components of SEP and compared to real income

	Income (sy	nthetic)	Income (real equivalised income)		
	Odds Ratio	CI	Odds Ratio	CI	
1. Age, Sex and Income	0.9971***	0.9967-0.9975	0.9982***	0.9980-0.9984	
2. As 1 + social class	0.9982***	0.9976-0.9989	0.9986***	0.9983-0.9988	
3. As 2 + SIMD	0.9986***	0.9979-0.9992	0.9989***	0.9986-0.9991	
4. As 1 + SIMD	0.9979***	0.9974-0.9983	0.9986***	0.9984-0.9989	
5. As 1 + NSSEC8 and SIMD	0.9992**	0.9986-0.9999	0.9989***	0.9987-0.9992	



Linkage back through time – two examples





THE SCOTTISH COUNCIL FOR RESEARCH IN EDUCATION

1932 MENTAL SURVEY TEST

SUITABLE FOR PUPILS OF TEN AND ELEVEN YEARS OF AGE

MENTAL SURVEY TEST, 8 pp., 4d. PRELIMINARY PRACTICE TEST, 2 pp., 1d. INSTRUCTIONS FOR ADMINISTRATION, 8 pp., 4d.

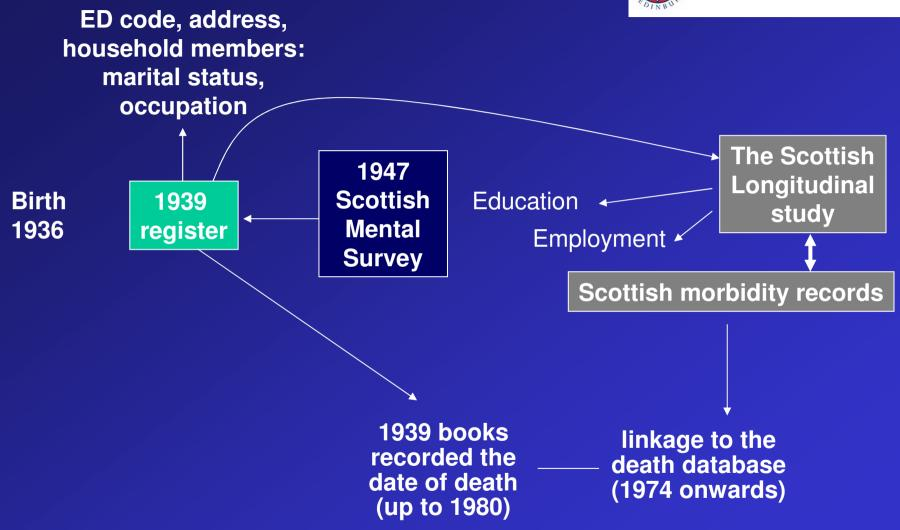
SPECIMEN SET - 9d., post free

UNIVERSITY OF LONDON PRESS LTD. WAR-TIME ADDRESS:

ST HUGH'S SCHOOL, BICKLEY, KENT









11 55 65 **75** Age 34 Year 1970 1947 1991 2001 2011 Mortality **Hospitalisation Birth** 1936 Occupation (estimated) Mental

Early life environment

School
Achievement
(time estimated)



Detailed household/individual information







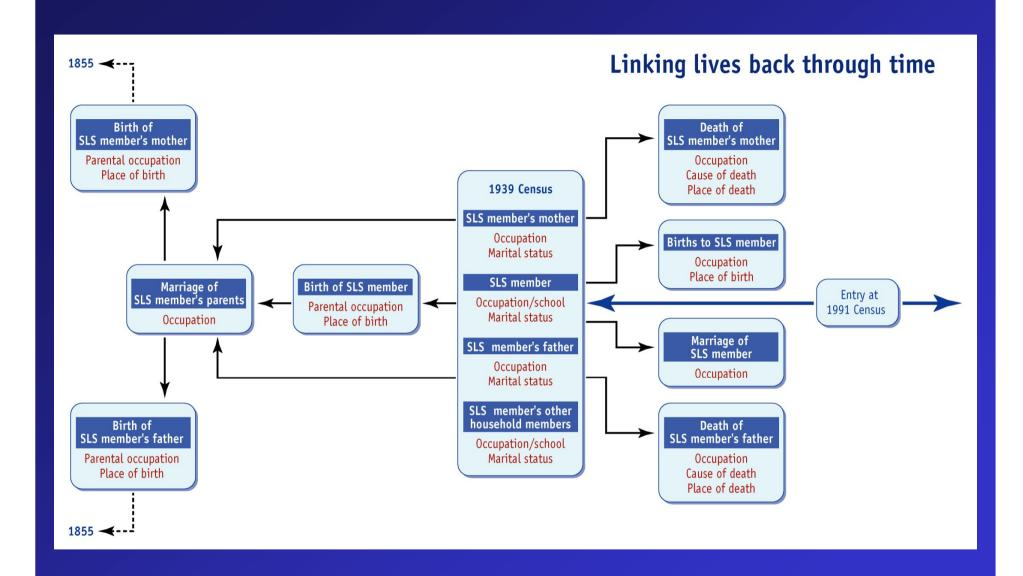
ability





٢		No.	S in the District	When And Where Born.	Ser.	Name, Surname, & Bank or Profession of Father. Name, and Maiden Burname of Mother. Date and Place of Marriage.	Signature and Qualification of Informant, and Residence, if out of the House in which the Birth occurred.	When and Where Registered, and Signate s of Registrar.
- 1			Sur go Coull	190 3,	\mathcal{U}	James Borrie	Lances Bowie	190 3,
mile			Bowie	June		Cooper	V	June 16
rne				Sixteenth			Grather	AL Buestie
- i				2 h om Pill		Barbara Govie		John Webster
- 1		180				US Windreter	(Orisent)	Register
				22				
- 1				Wilsom Land		1890 april 26		
- 1				Buche		Olgin		
-		-	ame andersore	190 3,	H,	George Coumpbell	Hatrigane West	190 3,
- 1			Campbell	ellay		Chisherman	U	June 16
- 1				Owenty Sixth			aunt	A Buestio
				3 hom am.		Nellie & comprbell		John Webster
- 1		131				Mis Belett	(Present)	Regists
l				90				
- 1				Thin do elity		1900 De cember 14		
ļ		1		Rathven		Rather in		
r		_	lo coroline	190 3.	6)	alyander Geddes	Mexander ged des	190
- 1		1	Geddes	May		House Carpenter	1	June 18
Į			200000	Theity first			Father	A Bucke
			,	8 h som PM.		Bly abeth reddes		John Webster
- 1		132		182, a		U.S. Robertson	(Present)	Regist
				Portessee				
27.5	PC-			Buckie		1902 August 22 Leafiel de		
-		1		i	1	Seafield		











More information



Website: www.lscs.ac.uk



Linking lives through time

The Longitudinal Studies Centre - Scotland (LSCS) is responsible for the establishment and maintenance of the Scottish Longitudinal Study (SLS). This dataset includes a large sample of the Scottish population and links together various demographic, socio-economic and health data about these individuals. The data are available to academics and support is provided free of charge by a team of researchers.

Training courses introducing the dataset are run regularly and information about these is made available on this website. In addition, the LSCS provides training in longitudinal data handling, analysis and modelling. It also hosts events designed to encourage the use of longitudinal data and to identify state-of-the-art research in the field. The LSCS involves staff from a variety of backgrounds, providing an inter-disciplinary team who are also engaged in longitudinal research themselves.

The LSCS is funded by the:

- · Scottish Funding Council (SFC)
- Chief Scientist Office (CSO)
- . General Register Office for Scotland (GROS)
- Economic and Social Research Council (ESRC)
- The Scottish Executive (SE)

Latest News

Consistent Areas Through Time lookup tables now available for download

SHIP international conference and workshop (9-11 September 2011) now open for registration

Workshop "An Introductory Training Workshop for the Scottish Longitudinal Study", 20 April, University of Edinburgh

SLS Research Working Paper 9 now online

SLS Research Working Paper 8 now online



Acknowledgements

The help provided by staff of the Longitudinal Studies Centre - Scotland (LSCS) is acknowledged. The LSCS is supported by the ESRC/JISC, the Scottish Funding Council, the Chief Scientist's Office and the Scottish Government. The authors are responsible for the interpretation of the data. Census output is Crown copyright and is reproduced with the permission of the Controller of HMSO and the Queen's Printer for Scotland

